

FMWCP1005 DATA SHEET

10 dB WR-34 Directional Waveguide Broadwall Coupler With UG-1530/U Square Cover Flange and E-Plane Coupled Port from 22 GHz to 33 GHz

The FMWCP1005 is a WR-34 Directional Broadwall waveguide coupler that operates in the frequency range of 22 to 33 GHz. This Waveguide component has a typical VSWR of 1.05:1. These designs are made of painted copper alloy and incorporate a broad wall configuration that result in a mid-band nominal coupling value of 10, 20, or 30 dB. Common applications for this component would be where power measurements are required within a system for measuring/sampling power or frequency monitoring with minimal signal loss to the main transmission line. Fairview Microwave offers a complete family of waveguide Crossguide and Broadwall couplers that are in-stock and ship same day.

Electrical Specifications*

Description	Min	Тур	Мах	Units		
Frequency Range	22		33	GHz		
Directivity		35		dB		
Insertion Loss		0.35		dB		
Main Line VSWR		1.05:	1			
Nominal Coupling Level		10		dB		
* Values at 25°C, sea	level					
chanical Specificat	ons					
Size						
Length			9 in [228.6 mm]			
Height		1.	687 in [42.85 mm]			
Configuration						
Design		Directional E-Plane Broadwall				
Size		W	R-34			
Input Flange						
Flange Type			quare Cover			
Flange Designation Material			G-1530/U			
Plating			opper Alloy Iver			
0		51				
Output Flange		6	0			
Flange Type Flange Designation			quare Cover G-1530/U			
Material			opper Alloy			
Plating			lver			
Coupled Flange(s)						
Flange Type		Sc	quare Cover			
Flange Designation			G-1530/U			
Material			opper Alloy			
Plating		51	lver			
mpliance Certificati	ons (visit ww	/w.Fairvie	wMicrowave.com f	or current		
ument)	- 、					
RoHS Compliant		Ye				
REACH Compliant		12	2/17/2015			



Features:

- Broadwall Waveguide Coupler
- 10 dB Nominal Coupling Level
- 22 GHz to 33 GHz
 Frequency Range
- Body and Flanges made of Copper Alloy
- Low VSWR

Applications:

- Test Benches
- Radar
- Satellite
- Microwave Radio
- Attenuation Measurements
- Power Measurements
- Source Leveling

Fairview Microwave 1130 Junction Dr. #100 Allen, TX 75013 Tel: 1-800-715-4396 / (972) 649-6678 Fax: (972) 649-6689 www.fairviewmicrowave.com sales@fairviewmicrowave.com



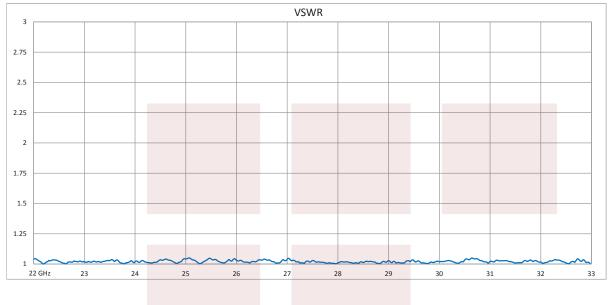


Plotted and Other Data

Notes:

• Values at 25 °C, sea level

Typical Performance Data

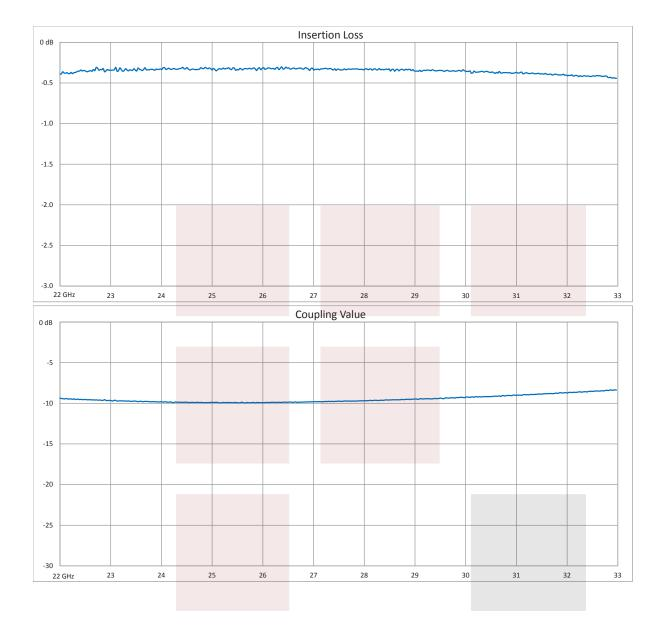




1130 Junction Dr. #100 Allen, TX 75013 | Tel: 1-800-715-4396 / (972) 649-6678 / Fax: (972) 649-6689



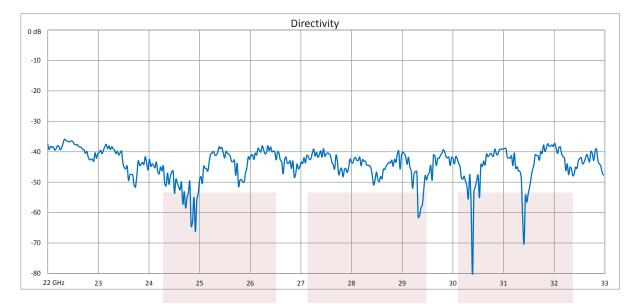




1130 Junction Dr. #100 Allen, TX 75013 | Tel: 1-800-715-4396 / (972) 649-6678 / Fax: (972) 649-6689



FMWCP1005 DATA SHEET



10 dB WR-34 Directional Waveguide Broadwall Coupler With UG-1530/U Square Cover Flange and E-Plane Coupled Port from 22 GHz to 33 GHz from Fairview Microwave is in-stock and available to ship same-day. All of our RF/microwave products are available off-the-shelf from our ISO 9001:2008 certified facilities in Allen, Texas. Fairview Microwave is RF on-demand.

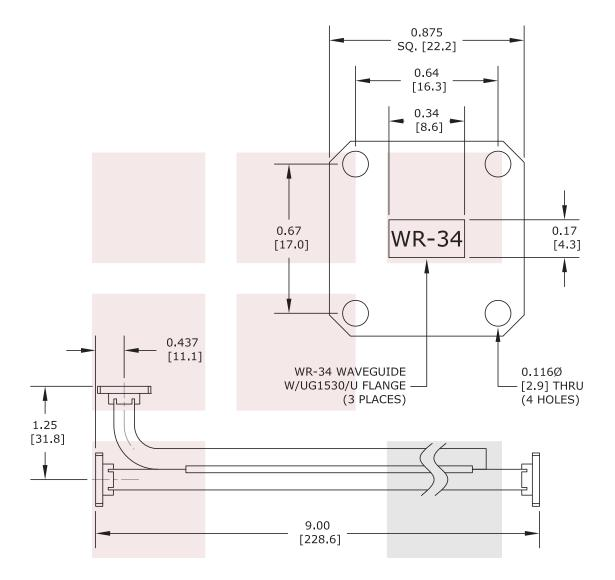
For additional information on this product, please click the following link: 10 dB WR-34 Directional Waveguide Broadwall Coupler With UG-1530/U Square Cover Flange and E-Plane Coupled Port from 22 GHz to 33 GHz FMWCP1005

URL: https://www.fairviewmicrowave.com/10-db-wr-34-directional-waveguide-broadwall-coupler-ug1530-square-e-fmwcp1005-p.aspx

The information contained in this document is accurate to the best of our knowledge and representative of the part described herein. It may be necessary to make modifications to the part and/or the documentation of the part, in order to implement improvements. Fairview Microwave reserves the right to make such changes as required. Unless otherwise stated, all specifications are nominal. Fairview Microwave does not make any representation or warranty regarding the suitability of the part described herein for any particular purpose, and Fairview Microwave does not assume any liability arising out of the use of any part or documentation.







* THESE DIMENSIONS AND TOLERANCES SUPERSEDE NOTE #1 ON TITLE BLOCK.

FAIRVIEW MICROWAVE INC. ALLEN, TX 75013 WWW.FAIRVIEWMICROWAVE.COM	NOTES: 1. UNLESS OTHERWISE SPECIFIED ALL DIMENSIONS ARE NOMINAL. 2. ALL SPECIFICATIONS ARE SUBJECT TO CHANGE WITHOUT NOTICE AT ANY TIME. 3. DIMENSIONS ARE IN INCHES [mm].						
10 dB WR-34 Directional Waveguide Broadwall Coupler With UG-1530/U Square Cover Flange and E-Plane Coupled Port from 22 GHz to 33 GHz	DWG NO FMWCP1005			CAGE CODE 3FKR5			
	CAD FILE 041316	SHEET	SCALI	E N/A	SIZE A	2233	

1130 Junction Dr. #100 Allen, TX 75013 | Tel: 1-800-715-4396 / (972) 649-6678 / Fax: (972) 649-6689